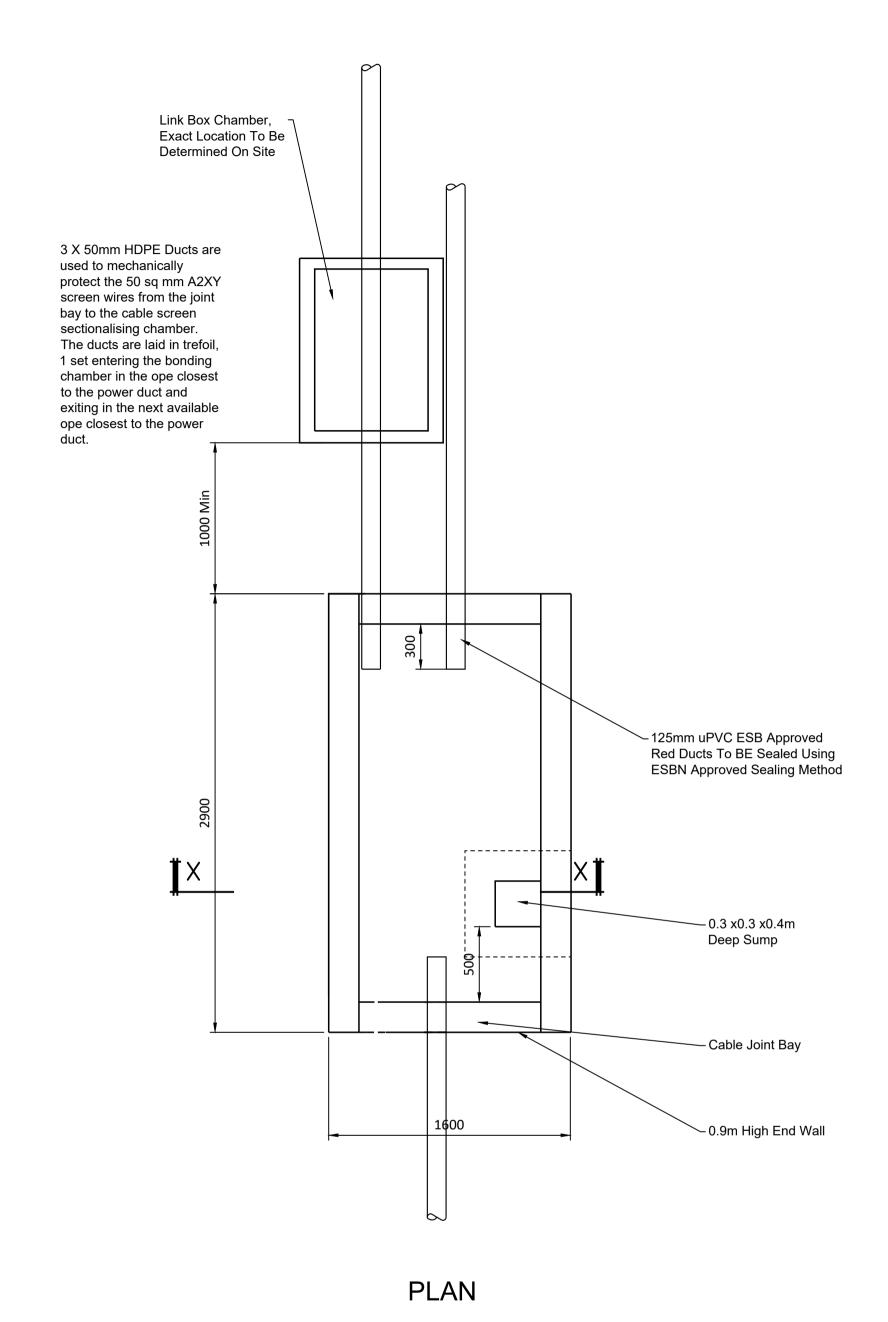
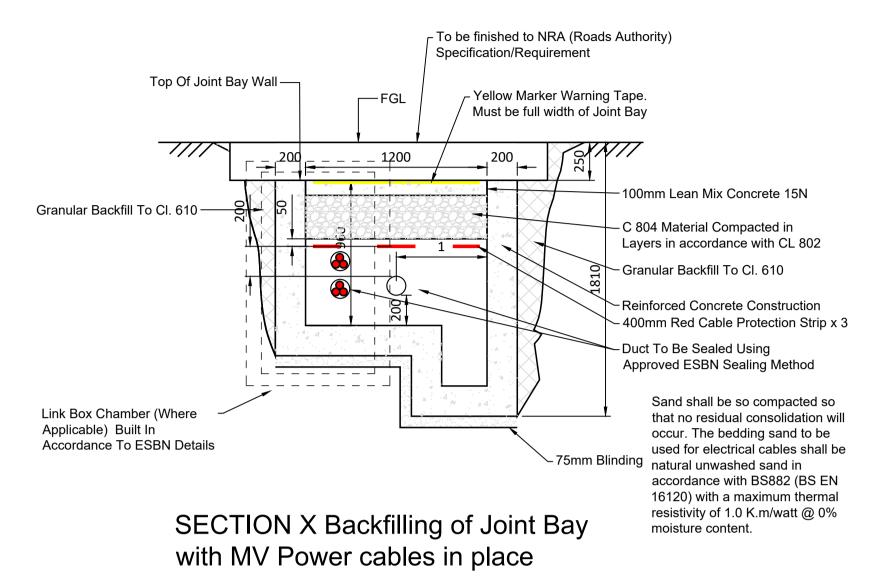
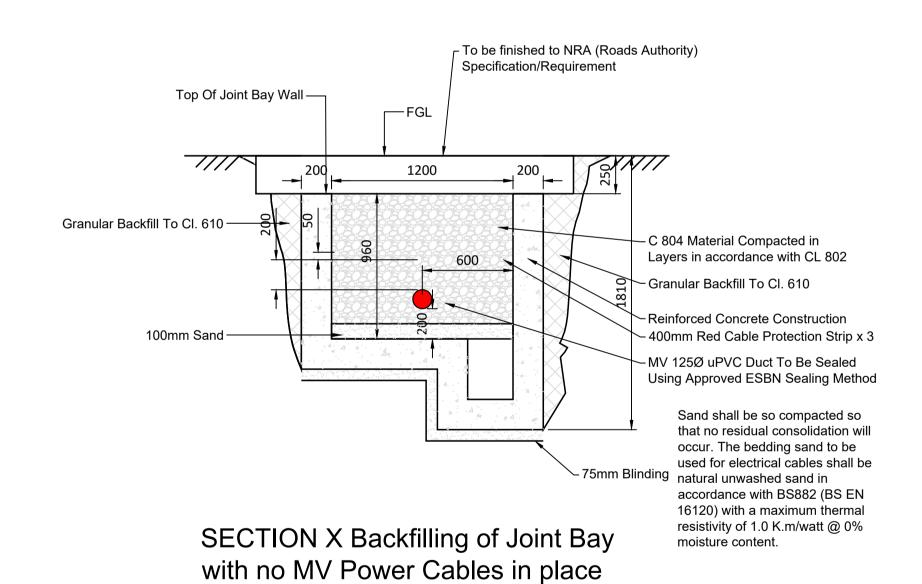
- 1. This drawing to be read in conjunction with all relevant engineers, architects and ESB drawings & specifications.
- 2. All dimensions are in mm
- 3. Do not scale dimensions.
- 4. The contractor shall check all dimensions prior to construction, any discrepancies to be notified to this office in writing immediately.
- 5. Concrete grade C28/35

6. Concrete cover to reinforcement to be 40mm







If Applicable: Ordnance Survey Ireland Licence No. EN 0001220 © Ordnance Survey Ireland and Government of Ireland



No part of this document may be reproduced or transmitted in any form or stored in any retrieval system of any nature without the written permission of Fehily Timoney & Company as copyright holder except as agreed for use on the project for which the document was originally issued. Do not scale. Use figured dimensions only. If in doubt - Ask!

Rev.	Description	Арр Ву	Date
Α	ISSUE FOR COMMENT	JH	15.01.20

PROJECT COOM GREE	N ENERGY PARK	CLIENT	CROOM	Л GREEN ENERGY PARK L	IMITED	
SHEET		Date	15.01.20	Project number P20-099	Scale (@ A1-) 1:25	
INTERNAL JO	INT BAY DETAILS	Drawn by	soc	Drawing Number		Rev
		Checked by	ТВ	P20-099-0300-0017		Α

O:\ACAD\2020\P20-099\P20-099-0300-0017

Scale 1:25